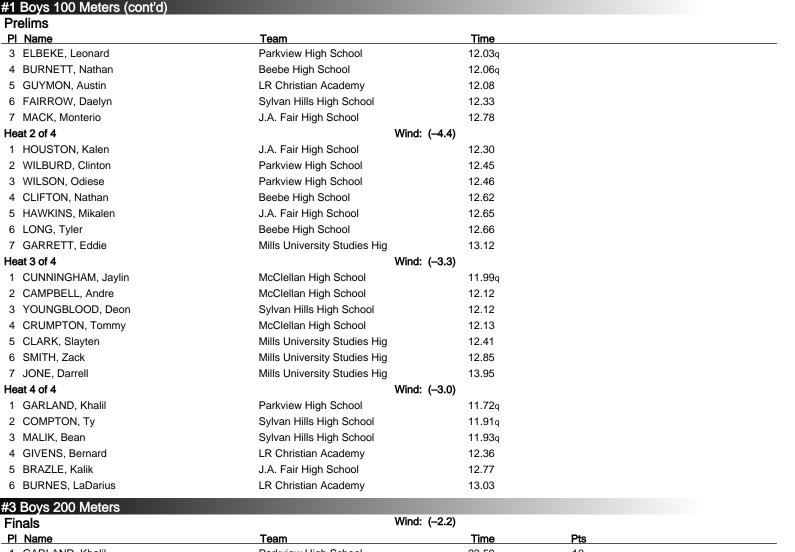


HEAT RESULTS

Prelims

PI_Name	Team	Time	
Heat 1 of 4	Win	d: (–2.0)	
1 LAIR, Tyrse	McClellan High School	11.49q	
2 BLAND, Henley	LR Christian Academy	12.02q	





PI Name	Team	Time	Pts	
1 GARLAND, Khalil	Parkview High School	23.59	10	
2 MALIK, Bean	Sylvan Hills High School	23.92	8	
3 GREENE, James	Parkview High School	24.12	6	
4 COMPTON, Ty	Sylvan Hills High School	24.15	5	
5 GUYMON, Austin	LR Christian Academy	24.22	4	
6 RICHARDSON, Keaton	Parkview High School	24.55	3	
7 BLAND, Henley	LR Christian Academy	25.39	2	
LAIR, Tyrse	McClellan High School	DNF		
Prelims				
PI_Name	Team	Time	H(PI)	
1 GARLAND, Khalil	Parkview High School	23.67q (-2.5)	1(1)	
2 LAIR, Tyrse	McClellan High School	23.79q (-1.8)	2(1)	
3 BLAND, Henley	LR Christian Academy	24.01q (-1.8)	2(2)	



#3 Boys 200 Meters (cont'd)



OFFICIAL MEET REPORT printed: 7/10/2017 1:37 PM

Prelims	Teem	Time	
	Team	<u>Time</u>	<u>H(PI)</u>
4 COMPTON, Ty	Sylvan Hills High School	24.08q (-4.4)	3(1)
5 GREENE, James	Parkview High School	24.11q (-1.8)	2(3)
6 MALIK, Bean	Sylvan Hills High School	24.26q (-4.8)	4(1)
7 RICHARDSON, Keaton	Parkview High School	24.51q (-4.4)	3(2)
8 GUYMON, Austin	LR Christian Academy	24.60q (-2.5)	1(2)
9 YOUNGBLOOD, Deon	Sylvan Hills High School	24.74 (-4.8)	4(2)
10 KEMP, Bennie	McClellan High School	24.76 (-4.4)	3(3)
11 CRUMPTON, Tommy	McClellan High School	24.78 (-1.8)	2(4)
12 SMITH, Zack	Mills University Studies Hig	24.95 (-2.5)	1(3)
13 BOYCE, Taylor	Beebe High School	25.07 (-1.8)	2(5)
14 CLARK, Slayten	Mills University Studies Hig	25.18 (-2.5)	1(4)
15 WILSON, Odiese	Parkview High School	25.22 (-4.8)	4(3)
16 SHUTES, Jamir	Sylvan Hills High School	25.53 (-2.5)	1(5)
17 CAMPBELL, Andre	McClellan High School	25.85 (-4.4)	3(4)
18 GIVENS, Bernard	LR Christian Academy	25.86 (-4.8)	4(4)
19 BRAZLE, Kalik	J.A. Fair High School	25.95 (-4.8)	4(5)
20 COCKRUM, Evan	Beebe High School	26.15 (-1.8)	2(6)
21 HUTSON, Isiah	Beebe High School	26.35 (-4.4)	3(5)
22 MACK, Monterio	J.A. Fair High School	26.35 (-4.4)	3(6)
23 HOUSTON, Kalen	J.A. Fair High School	26.57 (-2.5)	1(6)
24 GARRETT, Eddie	-	27.16 (-1.8)	• • •
*	Mills University Studies Hig		2(7)
25 WALTON, Deven	Mills University Studies Hig	28.22 (-4.8)	4(6)

HEAT RESULTS

PI_Name	Team	Time	
Heat 1 of 4	Wind:	(–2.5)	
1 GARLAND, Khalil	Parkview High School	23.67q	
2 GUYMON, Austin	LR Christian Academy	24.60q	
3 SMITH, Zack	Mills University Studies Hig	24.95	
4 CLARK, Slayten	Mills University Studies Hig	25.18	
5 SHUTES, Jamir	Sylvan Hills High School	25.53	
6 HOUSTON, Kalen	J.A. Fair High School	26.57	
Heat 2 of 4	Wind:	(–1.8)	
1 LAIR, Tyrse	McClellan High School	23.79q	
2 BLAND, Henley	LR Christian Academy	24.01q	
3 GREENE, James	Parkview High School	24.11q	
4 CRUMPTON, Tommy	McClellan High School	24.78	
5 BOYCE, Taylor	Beebe High School	25.07	
6 COCKRUM, Evan	Beebe High School	26.15	
7 GARRETT, Eddie	Mills University Studies Hig	27.16	
Heat 3 of 4	Wind:	(-4.4)	
1 COMPTON, Ty	Sylvan Hills High School	24.08q	
2 RICHARDSON, Keaton	Parkview High School	24.51q	
3 KEMP, Bennie	McClellan High School	24.76	



OFFICIAL MEET REPORT printed: 7/10/2017 1:37 PM

RESULTS

#3 Boys 200 Meters (cont'd)					
Prelims					
PI Name	Team	Time			
4 CAMPBELL, Andre	McClellan High School	25.85			
5 HUTSON, Isiah	Beebe High School	26.35			
6 MACK, Monterio	J.A. Fair High School	26.35			
Heat 4 of 4		(4.8)			
1 MALIK, Bean	Sylvan Hills High School	24.26q			
2 YOUNGBLOOD, Deon	Sylvan Hills High School	24.74			
3 WILSON, Odiese	Parkview High School	25.22			
4 GIVENS, Bernard	LR Christian Academy	25.86			
5 BRAZLE, Kalik	J.A. Fair High School	25.95			
6 WALTON, Deven	Mills University Studies Hig	28.22			
#5 Boys 400 Meters					
PI Name	Team	Time	H(PI)		
1 GREENE, James	Parkview High School	52.57	3(1)		
2 RICHARDSON, Keaton	Parkview High School	52.77	3(2)	8	
3 SIMS, Daylin	McClellan High School	53.76	3(3)	6	
4 WADELL, Darius	Sylvan Hills High School	53.87	2(1)	5	
5 JEFFERSON, Calvin	Sylvan Hills High School	54.59	3(4)	4	
6 HUNTER, Aaron	Sylvan Hills High School	54.92	3(5)	3	
7 ONEAL, K.j.	Beebe High School	55.18	2(2)	2	
8 BROWN, Mirage	Parkview High School	55.27	3(6)	1	
9 CRUMPTON, Tommy	McClellan High School	55.47	3(7)		
10 NELSON, Ahmad	Beebe High School	57.15	2(3)		
11 MCELWAY, Evin	Parkview High School	57.70	3(8)		
12 WHITE, Dewayne	J.A. Fair High School	1:00.12	1(1)		
13 MARTIN, Damion	McClellan High School	1:01.65	1(2)		
14 JONE, Darrell	Mills University Studies Hig	1:02.35	2(4)		
15 LABAY, Matthew	LR Christian Academy	1:02.99	1(3)		
16 SHUTES, Jamir	Sylvan Hills High School	1:03.54	1(4)		
17 WALTON, Deven	Mills University Studies Hig	1:06.29	2(5)		
SECTION RESULTS	_				
Pl Name	Team	Time			
Section 1 of 3		4.00.40			
1 WHITE, Dewayne	J.A. Fair High School	1:00.12			
2 MARTIN, Damion	McClellan High School	1:01.65			
3 LABAY, Matthew	LR Christian Academy	1:02.99			
4 SHUTES, Jamir	Sylvan Hills High School	1:03.54			
Section 2 of 3	Orderen Hille Hille Coltand	50.07			
1 WADELL, Darius	Sylvan Hills High School	53.87			
2 ONEAL, K.j.	Beebe High School	55.18			
3 NELSON, Ahmad	Beebe High School	57.15			
4 JONE, Darrell	Mills University Studies Hig	1:02.35			
5 WALTON, Deven	Mills University Studies Hig	1:06.29			
Section 3 of 3					
1 GREENE, James	Parkview High School	52.57			
					DirectAthlatics MaatR



OFFICIAL MEET REPORT

#5 Boys 400 Meters (cont'd)			
S BOYS 400 Meters (cont d) Pl_Name	Team	Time	
RICHARDSON, Keaton	Parkview High School	52.77	
SIMS, Daylin	McClellan High School	53.76	
4 JEFFERSON, Calvin	Sylvan Hills High School	54.59	
5 HUNTER, Aaron	Sylvan Hills High School	54.92	
6 BROWN, Mirage	Parkview High School	55.27	
7 CRUMPTON, Tommy	McClellan High School	55.47	
8 MCELWAY, Evin	Parkview High School	57.70	
7 Boys 800 Meters			
PI Name	Team	Time	H(PI) Pts
1 WOOD, Andrew	LR Christian Academy	2:09.60	2(1) 10
2 BROCK, Colin	Beebe High School	2:11.20	2(2) 8
3 BLOCKER, Zach	LR Christian Academy	2:12.53	2(3) 6
4 MCCOY, Gus	Beebe High School	2:13.23	2(4) 5
5 WILSON, Darius	Mills University Studies Hig	2:14.03	2(5) 4
6 LANGLEY, Sean	Beebe High School	2:14.99	2(6) 3
7 BARNETT, Ro Jon	Parkview High School	2:20.59	1(1) 2
8 RAYNOR, Daylon	Sylvan Hills High School	2:20.63	1(2) 1
9 WADE, Harrison	LR Christian Academy	2:21.03	2(7)
10 GASKINS, Donye	Parkview High School	2:21.33	1(3)
11 LANDERS, Jackson	LR Christian Academy	2:23.18	2(8)
12 MCCOOL, Justin	Sylvan Hills High School	2:24.77	1(4)
13 HALL, Marcis	McClellan High School	2:26.08	2(9)
14 ARCHER, Logan	Beebe High School	2:26.25	2(10)
15 JONES, Zachary	McClellan High School	2:30.45	1(5)
16 LOPEZ, Taurino	Sylvan Hills High School	2:32.52	1(6)
17 MADISON, Tyree	Parkview High School	2:34.13	1(7)
18 BANKS, Deon	McClellan High School	2:36.98	1(8)
19 MCKENZIE, Braylin	J.A. Fair High School	2:37.63	1(9)
20 SIMS, Daylin	McClellan High School	2:39.38	2(11)
21 CLINE, Travion	J.A. Fair High School	2:40.53	1(10)
22 SHAW, Jalen	Parkview High School	2:49.32	1(11)
23 JEFFERSON, Calvin	Sylvan Hills High School	2:51.48	2(12)
SECTION RESULTS PI Name	Team	Time	
Section 1 of 2			
1 BARNETT, Ro Jon	Parkview High School	2:20.59	
2 RAYNOR, Daylon	Sylvan Hills High School	2:20.63	
3 GASKINS, Donye	Parkview High School	2:21.33	
4 MCCOOL, Justin	Sylvan Hills High School	2:24.77	
5 JONES, Zachary	McClellan High School	2:30.45	
6 LOPEZ, Taurino	Sylvan Hills High School	2:32.52	
7 MADISON, Tyree	Parkview High School	2:34.13	
8 BANKS, Deon	McClellan High School	2:36.98	
9 MCKENZIE, Braylin	J.A. Fair High School	2:37.63	
10 CLINE, Travion	J.A. Fair High School	2:40.53	
		2.40.00	



PI Name	Team	Time	
11 SHAW, Jalen	Parkview High School	2:49.32	
Section 2 of 2	-		
1 WOOD, Andrew	LR Christian Academy	2:09.60	
2 BROCK, Colin	Beebe High School	2:11.20	
3 BLOCKER, Zach	LR Christian Academy	2:12.53	
4 MCCOY, Gus	Beebe High School	2:13.23	
5 WILSON, Darius	Mills University Studies Hig	2:14.03	
6 LANGLEY, Sean	Beebe High School	2:14.99	
7 WADE, Harrison	LR Christian Academy	2:21.03	
8 LANDERS, Jackson	LR Christian Academy	2:23.18	
9 HALL, Marcis	McClellan High School	2:26.08	
10 ARCHER, Logan	Beebe High School	2:26.25	
11 SIMS, Daylin	McClellan High School	2:39.38	
12 JEFFERSON, Calvin	Sylvan Hills High School	2:51.48	
#9 Boys 1600 Meters			
PI Name	Team	Time	Pts
1 FRANCO, Josh	LR Christian Academy	4:51.27	10
2 MCCOY, Gus	Beebe High School	4:52.70	8
3 BLOCKER, Zach	LR Christian Academy	4:54.14	6
4 LANGLEY, Sean	Beebe High School	4:58.52	5
5 RUSSELL, Mike	Beebe High School	5:01.15	4
6 WOOD, Andrew	LR Christian Academy	5:05.35	3
7 OWENS, Dylan	Beebe High School	5:11.27	2
8 LANDERS, Jackson	LR Christian Academy	5:13.95	1
9 RAYNOR, Daylon	Sylvan Hills High School	5:17.06	
10 BARNETT, Ro Jon	Parkview High School	5:22.88	
11 ROMERO, Huri	Parkview High School	5:27.30	
12 MCCOOL, Justin	Sylvan Hills High School	5:36.95	
13 LOPEZ, Taurino	Sylvan Hills High School	5:39.05	
14 JACKSON, Jabraylan	Sylvan Hills High School	5:48.50	
15 MCKENZIE, Braylin	J.A. Fair High School	5:51.33	
16 GODINEZ, Andres	Parkview High School	6:09.25	
17 BANKS, Deon	McClellan High School	6:10.74	
18 CLINE, Travion	J.A. Fair High School	6:11.41	
19 NELSON, Joshawn	J.A. Fair High School	6:21.20	
20 JONES, Zachary	McClellan High School	6:23.73	

#33 Men's 3200 Meters			
PI Name	Team	Time	Pts
1 FRANCO, Josh	LR Christian Academy	10:55.47	10
2 MCCOY, Gus	Beebe High School	11:35.65	8
3 ROMERO, Huri	Parkview High School	11:40.86	6
4 LANGLEY, Sean	Beebe High School	11:54.45	5
5 RAYNOR, Daylon	Sylvan Hills High School	12:01.33	4
6 OWENS, Dylan	Beebe High School	12:03.73	3
7 BROCK, Colin	Beebe High School	12:16.99	2



OFFICIAL MEET REPORT

printed: 7/10/2017 1:37 PM

33 Men's 3200 Meters (cont'd)				
PIName	Team	Time	Pts	
8 JACKSON, Jabraylan	Sylvan Hills High School	12:42.53	1	
9 MCKENZIE, Braylin	J.A. Fair High School	12:42.55		
10 MCCOOL, Justin	Sylvan Hills High School	12:53.31		
11 LOPEZ, Taurino	Sylvan Hills High School	12:55.77		
12 LANDERS, Jackson	LR Christian Academy	12:58.90		
13 WOOD, Andrew	LR Christian Academy	13:05.45		
14 GODINEZ, Andres	Parkview High School	14:10.30		

#12 Boys 110m Hurdles

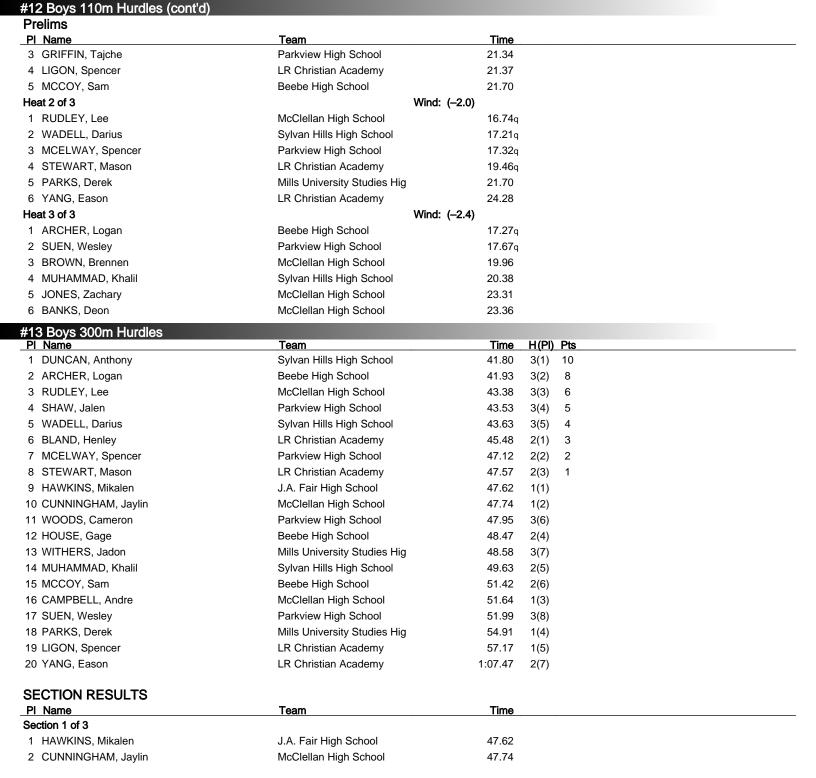
Finals	Wind	: (–3.0)		
PI_Name	Team	Time	Pts	
1 DUNCAN, Anthony	Sylvan Hills High School	15.09	10	
2 RUDLEY, Lee	McClellan High School	16.59	8	
3 WADELL, Darius	Sylvan Hills High School	16.90	6	
4 ARCHER, Logan	Beebe High School	17.14	5	
5 MCELWAY, Spencer	Parkview High School	17.20	4	
6 SHAW, Jalen	Parkview High School	17.91	3	
7 SUEN, Wesley	Parkview High School	18.15	2	
8 STEWART, Mason	LR Christian Academy	19.45	1	

Prelims

PI_Name	Team	Time	H(PI)
1 DUNCAN, Anthony	Sylvan Hills High School	15.63q (-2.8)	1(1)
2 RUDLEY, Lee	McClellan High School	16.74q (-2.0)	2(1)
3 WADELL, Darius	Sylvan Hills High School	17.21q (-2.0)	2(2)
4 ARCHER, Logan	Beebe High School	17.27q (-2.4)	3(1)
5 MCELWAY, Spencer	Parkview High School	17.32q (-2.0)	2(3)
6 SUEN, Wesley	Parkview High School	17.67q (-2.4)	3(2)
7 SHAW, Jalen	Parkview High School	17.96q (-2.8)	1(2)
8 STEWART, Mason	LR Christian Academy	19.46q (-2.0)	2(4)
9 BROWN, Brennen	McClellan High School	19.96 (-2.4)	3(3)
10 MUHAMMAD, Khalil	Sylvan Hills High School	20.38 (-2.4)	3(4)
11 GRIFFIN, Tajche	Parkview High School	21.34 (-2.8)	1(3)
12 LIGON, Spencer	LR Christian Academy	21.37 (-2.8)	1(4)
13 MCCOY, Sam	Beebe High School	21.70 (-2.8)	1(5)
14 PARKS, Derek	Mills University Studies Hig	21.70 (-2.0)	2(5)
15 JONES, Zachary	McClellan High School	23.31 (-2.4)	3(5)
16 BANKS, Deon	McClellan High School	23.36 (-2.4)	3(6)
17 YANG, Eason	LR Christian Academy	24.28 (-2.0)	2(6)

HEAT RESULTS

Prelims		
PI Name	Team	Time
Heat 1 of 3	Wind:	(–2.8)
1 DUNCAN, Anthony	Sylvan Hills High School	15.63q
2 SHAW, Jalen	Parkview High School	17.96q







Name Team Time CAMPBELL, Andre McClellan High School 51.64 PARKS, Derek Mills University Studies Hig 54.91 LIGON, Spencer LR Christian Academy 57.17 ction 2 of 3 BLAND, Henley LR Christian Academy 45.48 MCELWAY, Spencer Parkview High School 47.12 STEWART, Mason LR Christian Academy 47.57 HOUSE, Gage Beebe High School 48.47 MUHAMMAD, Khalil Sylvan Hills High School 49.63 MCCOY, Sam Beebe High School 51.42 YANG, Eason LR Christian Academy 1:07.47 dtion 3 of 3 DUNCAN, Anthony Sylvan Hills High School 41.80 RUDLEY, Lee McClellan High School 43.53 WADELL, Darius Sylvan Hills High School 43.63 WOODS, Cameron Parkview High School 47.95 WITHERS, Jadon Mills University Studies Hig 45.58 <
PARKS, Derek Mills University Studies Hig 54.91 LIGON, Spencer LR Christian Academy 57.17 ction 2 of 3
LIGON, Spencer LR Christian Academy 57.17 ction 2 of 3
decina 2 of 3BLAND, HenleyLR Christian Academy45.48MCELWAY, SpencerParkview High School47.12STEWART, MasonLR Christian Academy47.57HOUSE, GageBeeber High School48.47MUHAMMAD, KhalilSylvan Hills High School49.63MCCOY, SamBeeber High School51.42YANG, EasonLR Christian Academy1:07.47ction 3 of 3DUNCAN, AnthonySylvan Hills High School41.80ARCHER, LoganBeeber High School43.38RUDLEY, LeeMcClellan High School43.38SHAW, JalenParkview High School43.63WOODS, CameronParkview High School47.95WITHERS, JadonMills University Studies Hig48.58SUEN, WesleyParkview High School51.99Stevs 4 x 100m Relay2) CUNNINGHAM, Jaylin101) CAMPBELL, Andre2) CUNNINGHAM, Jaylin103) LAIR, Tyrse4) LAIR, Kyreek44.398Sylvan Hills High School A, Anthony4) MALIK, Bean44.398
BLAND, Henley LR Christian Academy 45.48 MCELWAY, Spencer Parkview High School 47.12 STEWART, Mason LR Christian Academy 47.57 HOUSE, Gage Beebe High School 48.47 MUHAMMAD, Khalil Sylvan Hills High School 49.63 MCCOY, Sam Beebe High School 51.42 YANG, Eason LR Christian Academy 1:07.47 ction 3 of 3 T T DUNCAN, Anthony Sylvan Hills High School 41.80 ARCHER, Logan Beebe High School 43.33 RUDLEY, Lee McClellan High School 43.63 WOODS, Cameron Parkview High School 43.63 WOODS, Cameron Parkview High School 43.63 WOODS, Cameron Parkview High School 45.94 SUEN, Wesley Parkview High School 45.94 SUEN, Wesley Parkview High School 44.13 1) CAMPBELL, Andre 2) CUNNINGHAM, Jaylin 44.13 10 3) LAIR, Tyrse 4) LAIR, Kyreek 44.39 8 Sylvan Hills High School (A) 44.39 8 10
MCELWAY, Spencer Parkview High School 47.12 STEWART, Mason LR Christian Academy 47.57 HOUSE, Gage Beebe High School 48.47 MUHAMMAD, Khalil Sylvan Hills High School 49.63 MCCOY, Sam Beebe High School 51.42 YANG, Eason LR Christian Academy 1:07.47 ction 3 of 3 Edebe High School 41.80 DUNCAN, Anthony Sylvan Hills High School 41.33 RUDLEY, Lee McCellan High School 43.38 SHAW, Jalen Parkview High School 43.53 WOODS, Cameron Parkview High School 47.95 WUTHERS, Jadon Mills University Studies Hig 48.58 SUEN, Wesley Parkview High School 51.99 Team Time Pts MCCellan High School (A) 44.30 10 1) CAMPBELL, Andre 2) CUNNINGHAM, Jaylin 3) LAIR, Tyrse 4) LAIR, Kyreek Sylvan Hills High School (A) 44.39 8 1) SHUTES, Jamir 2) YOUNGBLOOD, Deon 44.39 8
STEWART, MasonLR Christian Academy47.57HOUSE, GageBeebe High School48.47MUHAMMAD, KhalilSylvan Hills High School49.63MCCOY, SamBeebe High School51.42YANG, EasonLR Christian Academy1:07.47ction 3 of 3DUNCAN, AnthonySylvan Hills High School41.80ARCHER, LoganBeebe High School43.38RUDLEY, LeeMcClellan High School43.53WADELL, DariusSylvan Hills High School43.63WOODS, CameronParkview High School47.95WITHERS, JadonMills University Studies Hig48.58SUEN, WesleyParkview High School51.99Time PtsMcClellan High School (A)44.131) CAMPBELL, Andre2) CUNNINGHAM, Jaylin103) LAIR, Tyrse4) LAIR, Kyreek44.398Sylvan Hills High School, A)44.3981) SHUTES, Jamir2) YOUNGBLOOD, Deon3) DUNCAN, Anthony4) MALIK, Bean
HOUSE, GageBeebe High School48.47MUHAMMAD, KhaliiSylvan Hills High School49.63MCCOY, SamBeebe High School51.42YANG, EasonLR Christian Academy1:07.47ction 3 of 3TTDUNCAN, AnthonySylvan Hills High School41.80ARCHER, LoganBeebe High School41.93RUDLEY, LeeMcClellan High School43.38SHAW, JalenParkview High School43.63WOODS, CameronParkview High School47.95WITHERS, JadonMills University Studies Hig48.58SUEN, WesleyParkview High School51.99Time PtsMcClellan High School (A)44.131) CAMPBELL, Andre2) CUNNINGHAM, Jaylin3) LAIR, Tyrse4) LAIR, KyreekSylvan Hills High School, A)44.391) SHUTES, Jamir2) YOUNGBLOOD, Deon3) DUNCAN, Anthony4) MALIK, Bean
MUHAMMAD, Khalil Sylvan Hills High School 49.63 MCCOY, Sam Beebe High School 51.42 YANG, Eason LR Christian Academy 1:07.47 ction 3 of 3 T T DUNCAN, Anthony Sylvan Hills High School 41.80 ARCHER, Logan Beebe High School 43.38 RUDLEY, Lee McClellan High School 43.53 SHAW, Jalen Parkview High School 43.63 WOODS, Cameron Parkview High School 47.95 WITHERS, Jadon Mills University Studies Hig 48.58 SUEN, Wesley Parkview High School 51.99 Tream Time McClellan High School (A) 44.13 10 1) CAMPBELL, Andre 2) CUNNINGHAM, Jaylin 3) LAIR, Tyrse 4) LAIR, Kyreek Sylvan Hills High School (A) 44.39 8 1) SHUTES, Jamir 2) YOUNGBLOOD, Deon 3) DUNCAN, Anthony 4) MALIK, Bean
MCCOY, SamBeebe High School51.42YANG, EasonLR Christian Academy1:07.47ction 3 of 3DUNCAN, AnthonySylvan Hills High School41.80ARCHER, LoganBeebe High School41.93RUDLEY, LeeMcClellan High School43.38SHAW, JalenParkview High School43.63WADELL, DariusSylvan Hills High School43.63WOODS, CameronParkview High School47.95WITHERS, JadonMills University Studies Hig48.58SUEN, WesleyParkview High School51.995Soys 4 x 100m Relay44.13101) CAMPBELL, Andre2) CUNNINGHAM, Jaylin103) LAIR, Tyrse4) LAIR, Kyreek44.39Sylvan Hills High School (A)44.3981) SHUTES, Jamir2) YOUNGBLOOD, Deon3) DUNCAN, Anthony4) MALIK, Bean
YANG, EasonLR Christian Academy1:07.47ction 3 of 3Image: Strain Academy1:07.47DUNCAN, AnthonySylvan Hills High School41.80ARCHER, LoganBeebe High School41.93RUDLEY, LeeMcClellan High School43.38SHAW, JalenParkview High School43.63WADELL, DariusSylvan Hills High School43.63WOODS, CameronParkview High School47.95WITHERS, JadonMills University Studies Hig48.58SUEN, WesleyParkview High School51.99Time PtsMcClellan High School (A)44.131) CAMPBELL, Andre2) CUNNINGHAM, Jaylin3) LAIR, Tyrse4) LAIR, KyreekSylvan Hills High School (A)44.391) SHUTES, Jamir2) YOUNGBLOOD, Deon3) DUNCAN, Anthony4) MALIK, Bean
Article of a strain of a s
DUNCAN, AnthonySylvan Hills High School41.80ARCHER, LoganBeebe High School41.93RUDLEY, LeeMcClellan High School43.38SHAW, JalenParkview High School43.53WADELL, DariusSylvan Hills High School43.63WOODS, CameronParkview High School47.95WITHERS, JadonMills University Studies Hig48.58SUEN, WesleyParkview High School51.99Time PtsMcClellan High School (A)1) CAMPBELL, Andre2) CUNNINGHAM, Jaylin3) LAIR, Tyrse4) LAIR, KyreekSylvan Hills High School (A)44.391) SHUTES, Jamir2) YOUNGBLOOD, Deon3) DUNCAN, Anthony4) MALIK, Bean
ARCHER, LoganBeebe High School41.93RUDLEY, LeeMcClellan High School43.38SHAW, JalenParkview High School43.53WADELL, DariusSylvan Hills High School43.63WOODS, CameronParkview High School47.95WITHERS, JadonMills University Studies Hig48.58SUEN, WesleyParkview High School51.99TimePtsMcClellan High School (A)44.13101) CAMPBELL, Andre2) CUNNINGHAM, Jaylin3) LAIR, Tyrse4) LAIR, KyreekSylvan Hills High School (A)44.3981) SHUTES, Jamir2) YOUNGBLOOD, Deon44.3983) DUNCAN, Anthony4) MALIK, Bean5151
RUDLEY, LeeMcClellan High School43.38SHAW, JalenParkview High School43.53WADELL, DariusSylvan Hills High School43.63WOODS, CameronParkview High School47.95WITHERS, JadonMills University Studies Hig48.58SUEN, WesleyParkview High School51.995 Boys 4 x 100m RelayTeamTimePtsMcClellan High School (A)44.13101) CAMPBELL, Andre2) CUNNINGHAM, Jaylin3) LAIR, Tyrse4) LAIR, KyreekSylvan Hills High School (A)44.3981) SHUTES, Jamir2) YOUNGBLOOD, Deon44.393) DUNCAN, Anthony4) MALIK, Bean5
SHAW, JalenParkview High School43.53WADELL, DariusSylvan Hills High School43.63WOODS, CameronParkview High School47.95WITHERS, JadonMills University Studies Hig48.58SUEN, WesleyParkview High School51.99Time PtsTime PtsMcClellan High School (A)101) CAMPBELL, Andre2) CUNNINGHAM, Jaylin3) LAIR, Tyrse4) LAIR, KyreekSylvan Hills High School (A)44.3981) SHUTES, Jamir2) YOUNGBLOOD, Deon44.393) DUNCAN, Anthony4) MALIK, Bean51
WADELL, DariusSylvan Hills High School43.63WOODS, CameronParkview High School47.95WITHERS, JadonMills University Studies Hig48.58SUEN, WesleyParkview High School51.99TeamPtsMcClellan High School (A)44.13101) CAMPBELL, Andre2) CUNNINGHAM, Jaylin3) LAIR, Tyrse4) LAIR, KyreekSylvan Hills High School (A)44.3981) SHUTES, Jamir2) YOUNGBLOOD, Deon44.393) DUNCAN, Anthony4) MALIK, Bean51.99
WOODS, CameronParkview High School47.95WITHERS, JadonMills University Studies Hig48.58SUEN, WesleyParkview High School51.995 Boys 4 x 100m RelayTeamTimePtsMcClellan High School (A)44.13101) CAMPBELL, Andre2) CUNNINGHAM, Jaylin44.13103) LAIR, Tyrse4) LAIR, Kyreek44.398Sylvan Hills High School (A)44.3981) SHUTES, Jamir2) YOUNGBLOOD, Deon44.3983) DUNCAN, Anthony4) MALIK, Bean10
WITHERS, Jadon SUEN, WesleyMills University Studies Hig Parkview High School48.58 51.995 Boys 4 x 100m RelayTimePts5 Boys 4 x 100m Relay105 Boys 4 x 100m Relay105 Boys 4 x 100m Relay106 Boys 4 x 100m Relay107 Boys 4 x 100m Relay107 Boys 4 x 100m Relay106 Boys 4 x 100m Relay107 Boys 4 x 100m Relay107 Boys 4 x 100m Relay109 McClellan High School (A)101) CAMPBELL, Andre2) CUNNINGHAM, Jaylin3) LAIR, Tyrse4) LAIR, KyreekSylvan Hills High School (A)44.391) SHUTES, Jamir2) YOUNGBLOOD, Deon3) DUNCAN, Anthony4) MALIK, Bean
Time Pts McClellan High School (A) 44.13 10 1) CAMPBELL, Andre 2) CUNNINGHAM, Jaylin 10 10 10 3) LAIR, Tyrse 4) LAIR, Kyreek 44.39 8 Sylvan Hills High School (A) 44.39 8 1) SHUTES, Jamir 2) YOUNGBLOOD, Deon 3) DUNCAN, Anthony 4) MALIK, Bean
TeamTimePtsMcClellan High School (A)44.13101) CAMPBELL, Andre2) CUNNINGHAM, Jaylin44.13103) LAIR, Tyrse4) LAIR, Kyreek44.398Sylvan Hills High School (A)44.3981) SHUTES, Jamir2) YOUNGBLOOD, Deon443) DUNCAN, Anthony4) MALIK, Bean4
TeamTimePtsMcClellan High School (A)44.13101) CAMPBELL, Andre2) CUNNINGHAM, Jaylin44.13103) LAIR, Tyrse4) LAIR, Kyreek44Sylvan Hills High School (A)44.3981) SHUTES, Jamir2) YOUNGBLOOD, Deon443) DUNCAN, Anthony4) MALIK, Bean4
1) CAMPBELL, Andre2) CUNNINGHAM, Jaylin3) LAIR, Tyrse4) LAIR, KyreekSylvan Hills High School (A)44.391) SHUTES, Jamir2) YOUNGBLOOD, Deon3) DUNCAN, Anthony4) MALIK, Bean
3) LAIR, Tyrse4) LAIR, KyreekSylvan Hills High School (A)44.391) SHUTES, Jamir2) YOUNGBLOOD, Deon3) DUNCAN, Anthony4) MALIK, Bean
Sylvan Hills High School (A)44.3981) SHUTES, Jamir2) YOUNGBLOOD, Deon43) DUNCAN, Anthony4) MALIK, Bean5
Sylvan Hills High School (A)44.3981) SHUTES, Jamir2) YOUNGBLOOD, Deon4)3) DUNCAN, Anthony4) MALIK, Bean5
1) SHUTES, Jamir2) YOUNGBLOOD, Deon3) DUNCAN, Anthony4) MALIK, Bean
3) DUNCAN, Anthony 4) MALIK, Bean
1) EL REKE L conord 2) WII BLIPD Clinton
1) ELBEKE, Leonard 2) WILBURD, Clinton 2) BIGUARD2001 (Kerker 4) WIL2011 Official
3) RICHARDSON, Keaton 4) WILSON, Odiese
Beebe High School (A)45.535
1) BOYCE, Taylor 2) LONG, Tyler
3) CLIFTON, Nathan 4) BURNETT, Nathan
J.A. Fair High School (A) 46.45 4
1) BRAZLE, Kalik 2) HAWKINS, Mikalen
3) HOUSTON, Kalen 4) MACK, Monterio
Mills University Studies High Sc (A) 48.03 3
1) CLARK, Slayten 2) SMITH, Zack
1) CLARK, Slayten2) SMITH, Zack3) WITHERS, Jadon4) GARRETT, Eddie
1) CLARK, Slayten2) SMITH, Zack3) WITHERS, Jadon4) GARRETT, EddieLR Christian Academy (A)DNF
1) CLARK, Slayten2) SMITH, Zack3) WITHERS, Jadon4) GARRETT, Eddie

MacDonald
Timing
macdonaldriming com

OFFICIAL MEET REPORT

printed: 7/10/2017 1:37 PM

#17 Boys 4 x 400m Relay			
PI Team		Time	Pts
1 Parkview High School (A)		3:34.43	10
1) GREENE, James	2) RICHARDSON, Keaton		
3) WOODS, Cameron	4) GARLAND, Khalil		
2 Sylvan Hills High School (A)		3:35.33	8
1) WADELL, Darius	2) HUNTER, Aaron		
3) YOUNGBLOOD, Deon	4) DUNCAN, Anthony		
3 LR Christian Academy (A)		3:41.97	6
1) WADE, Harrison	2) BLOCKER, Zach		
3) GIVENS, Bernard	4) GUYMON, Austin		
4 Beebe High School (A)		3:42.26	5
1) ARCHER, Logan	2) ONEAL, K.j.		
3) BOYCE, Taylor	4) NELSON, Ahmad		
5 McClellan High School (A)		3:49.02	4
1) RUDLEY, Lee	2) HALL, Marcis		
3) SIMS, Daylin	4) BROWN, Brennen		
6 Mills University Studies High Sc (A)		3:56.48	3
1) CLARK, Slayten	2) WITHERS, Jadon		
3) SMITH, Zack	4) WILSON, Darius		
7 J.A. Fair High School (A)		4:43.45	2
1) MACK, Monterio	2) HAWKINS, Mikalen		
3) ROBINSON, Dajuan	4) GILMORE, Akeem		
•			

19 Boys 4 x 800m Relay				
PI_Team		Time	Pts	
1 LR Christian Academy (A)		8:45.72	10	
1) FRANCO, Josh	2) BLOCKER, Zach			
3) LANDERS, Jackson	4) WOOD, Andrew			
2 Beebe High School (A)		9:01.65	8	
1) OWENS, Dylan	2) LANGLEY, Sean			
3) BROCK, Colin	4) CHILDRESS, Blake			
3 McClellan High School (A)		9:13.40	6	
1) SIMS, Daylin	2) RUDLEY, Lee			
3) BROWN, Brennen	4) HALL, Marcis			
4 Parkview High School (A)		9:14.12	5	
1) GREENE, James	2) BARNETT, Ro Jon			
3) WOODS, Cameron	4) GASKINS, Donye			
5 Sylvan Hills High School (A)		9:22.01	4	
1) JEFFERSON, Calvin	2) LOPEZ, Taurino			
3) HUNTER, Aaron	4) RAYNOR, Daylon			
6 J.A. Fair High School (A)		10:41.48	3	
1) MCKENZIE, Braylin	2) GILMORE, Akeem			
3) WHITE, Dewayne	4) ROBINSON, Dajuan			



#2	1 Boys High Jump			
_PI	Name	Team	Mark	Pts
1	HAWKINS, Mikalen	J.A. Fair High School	5' 10"	10
2	CUNNINGHAM, Jaylin	McClellan High School	5' 8"	8
3	HALL, Marcis	McClellan High School	5' 8"	6
4	MCELWAY, Spencer	Parkview High School	5' 6"	5
5	ONEAL, K.j.	Beebe High School	5' 6"	4
6	CAMPBELL, Andre	McClellan High School	5' 6"	2.5
6	HOUSTON, Kalen	J.A. Fair High School	5' 6"	2.5
8	BROWN, Brennen	McClellan High School	5' 4"	1
9	LONG, Tyler	Beebe High School	5' 4"	
10	MALIK, Bean	Sylvan Hills High School	5' 4"	
11	BLAND, Henley	LR Christian Academy	5' 2"	
12	WADELL, Darius	Sylvan Hills High School	5' 2"	
13	COLEMAN, Dariun	J.A. Fair High School	5' 0"	
13	SMITH, Jadis	Parkview High School	5' 0"	
15	GREY, Lance	Beebe High School	5' 0"	
	MOORE, Carson	Beebe High School	NH	
	COMPTON, Ty	Sylvan Hills High School	NH	
	DUNCAN, Anthony	Sylvan Hills High School	NH	
		-		
#2	3 Boys Pole Vault			
	Name	Team	Mark	Pts
1	HUTSON, Isiah	Beebe High School	10' 6"	10

<u>P</u>	Name	Team	Mark	Pts
1	HUTSON, Isiah	Beebe High School	10' 6"	10
2	CLIFTON, Nathan	Beebe High School	10' 0"	8
3	BOYCE, Taylor	Beebe High School	9' 0"	6
4	ARCHER, Logan	Beebe High School	9' 0"	5
5	PARTEE, Amarion	Sylvan Hills High School	8' 6"	4

#2	5 Boys Long Jump					
P	Name	Team	Mark		F(PI)	Pts
1	LAIR, Tyrse	McClellan High School	21' 6 ¹ ⁄2	(NW)	2(1)	10
2	GARLAND, Khalil	Parkview High School	21' 41⁄4	(NW)	2(2)	8
3	LAIR, Kyreek	McClellan High School	20' 23⁄4	(NW)	2(3)	6
4	HUNTER, Aaron	Sylvan Hills High School	19' 11 <i>1</i> ⁄4	(NW)	2(4)	5
5	DUNCAN, Anthony	Sylvan Hills High School	19' 10 <i>¾</i>	(NW)	2(5)	4
6	YOUNGBLOOD, Deon	Sylvan Hills High School	19' 10 <i>1</i> / ₄	(NW)	2(6)	3
7	CLIFTON, Nathan	Beebe High School	19' 5 <i>¾</i>	(NW)	2(7)	2
8	SUEN, Wesley	Parkview High School	19' 3"	(NW)	1(1)	1
9	COMPTON, Ty	Sylvan Hills High School	18' 9"	(NW)	1(2)	
10	SIMS, Daylin	McClellan High School	18' 2"	(NW)	2(8)	
11	ELBEKE, Leonard	Parkview High School	17' 8 ¹ ⁄2	(NW)	2(9)	
12	GIVENS, Bernard	LR Christian Academy	17' 7 <i>1</i> / ₄	(NW)	1(3)	
13	OWENS, Dylan	Beebe High School	17' 6"	(NW)	1(4)	
14	STEWART, Mason	LR Christian Academy	17' 5 <i>¾</i>	(NW)	1(5)	
14	SMITH, Zack	Mills University Studies Hig	17' 5 <i>¾</i>	(NW)	1(5)	
16	HIGHTOWER, Chris	LR Christian Academy	17' 5"	(NW)	1(7)	
17	LOWE, Dylan	Beebe High School	16' 7 <i>1/2</i>	(NW)	1(8)	

#25 Boys Long Jump (cont'd)				
PI_Name	Team	Mark		F(PI) Pts
18 SCROGGINS, Chris	Parkview High School		NW)	1(9)
19 LONG, Tyler	Beebe High School	16' 2 <i>1</i> ⁄2 (NW)	1(10)
20 WHITE, Dewayne	J.A. Fair High School	15' 5 <i>3</i> / ₄ ((NW)	1(11)
21 BROWN, Brennen	McClellan High School	15' 4 <i>1</i> / ₄ (NW)	2(10)
FLIGHT RESULTS				
PI Name	Team	Mark	-	
Flight 1 of 2				
1 SUEN, Wesley	Parkview High School		NW)	
2 COMPTON, Ty	Sylvan Hills High School		NW)	
3 GIVENS, Bernard	LR Christian Academy		NW)	
4 OWENS, Dylan	Beebe High School		NW)	
5 STEWART, Mason	LR Christian Academy		NW)	
5 SMITH, Zack	Mills University Studies Hig	g 17' 5 <i>³</i> ⁄₄ (NW)	
7 HIGHTOWER, Chris	LR Christian Academy	17' 5" (NW)	
8 LOWE, Dylan	Beebe High School	16' 7 <i>1</i> / ₂ (NW)	
9 SCROGGINS, Chris	Parkview High School	16' 5 <i>1</i> /2 (NW)	
10 LONG, Tyler	Beebe High School	16' 2 <i>1</i> /2 ((NW)	
11 WHITE, Dewayne	J.A. Fair High School	15' 5 <i>3</i> ⁄4 (NW)	
Flight 2 of 2				
1 LAIR, Tyrse	McClellan High School	21' 6 ¹ / ₂ (NW)	
2 GARLAND, Khalil	Parkview High School	21' 4 1/4 ((NW)	
3 LAIR, Kyreek	McClellan High School	20' 2 ^{3/} 4 (NW)	
4 HUNTER, Aaron	Sylvan Hills High School	19' 11 <i>1</i> ⁄4 (NW)	
5 DUNCAN, Anthony	Sylvan Hills High School	19' 10 <i>3</i> / ₄ (NW)	
6 YOUNGBLOOD, Deon	Sylvan Hills High School	19' 10 <i>1</i> / ₄ (NW)	
7 CLIFTON, Nathan	Beebe High School	19' 5 <i>3</i> ⁄4 ((NW)	
8 SIMS, Daylin	McClellan High School	18' 2" ((NW)	
9 ELBEKE, Leonard	Parkview High School		(NW)	
10 BROWN, Brennen	McClellan High School		(NW)	
	.			
#27 Boys Triple Jump	Team	Mark		F(PI) Pts
1 LAIR, Tyrse	McClellan High School		NW)	2(1) 10
2 GARLAND, Khalil	Parkview High School	-	NW)	2(2) 8
3 SMITH, Jadis	Parkview High School	-	(NW)	2(3) 6
4 HIGHTOWER, Chris	LR Christian Academy	-	(NW)	1(1) 5
5 WADELL, Darius	Sylvan Hills High School	-	NW)	2(4) 4
6 YOUNGBLOOD, Deon	Sylvan Hills High School		(NW)	1(2) 3
7 MCELWAY, Spencer	Parkview High School		(NW)	2(5) 2
/ WIGELWAT, Spencer	Faikview High School	JU 9''4		2(0) Z

38' 21/2

38' 01⁄2

37' 6*1*/₂

37' 1 ¹/₂

36' 81/4

38' 2"

LR Christian Academy

Parkview High School

McClellan High School

LR Christian Academy

McClellan High School

Sylvan Hills High School

Mills University Studies Hig 37' 4"

(NW)

(NW)

(NW)

(NW)

(NW)

(NW)

(NW)

1(3) 1

2(6)

2(7)

2(8)

1(4)

2(9)

1(5)

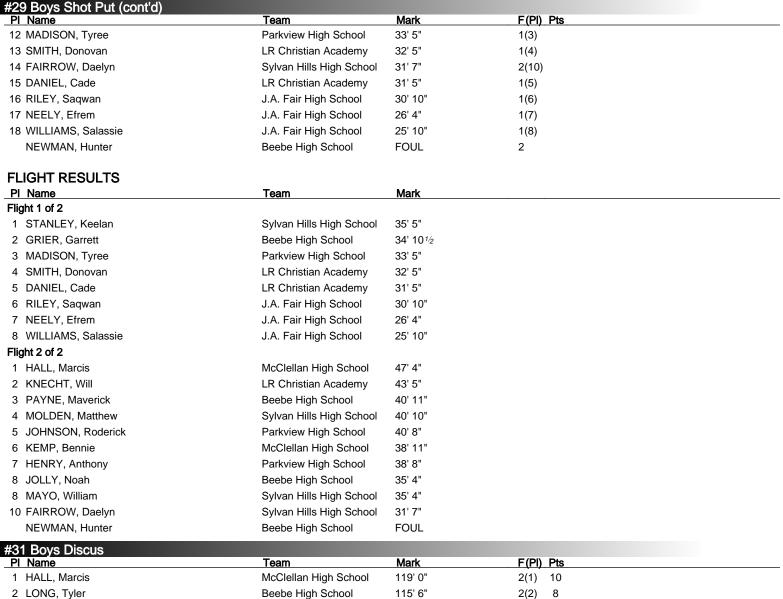


- 9 SUEN, Wesley
- 10 SIMS, Daylin
- 11 STEWART, Mason
- 12 WITHERS, Jadon
- 13 LAIR, Kyreek
- 14 COMPTON, Ty





#27 Boys Triple Jump (cont'd)	Teem	Mark			
PI_Name	Team Sylvan Hills High School	<u>Mark</u> 36' 7"	(NW)	F(PI) Pts 2(10)	
16 GIVENS, Bernard	LR Christian Academy	36' 1 <i>1</i> ⁄2	(NW)		
7 OWENS, Dylan	Beebe High School	30 1 ½ 34' 11"	(NW)	1(6)	
	e e	34 TT 34' 7"	(NW)	1(7)	
8 BROWN, Brennen	McClellan High School		(1407)	1(8)	
TYSON, Jailon	J.A. Fair High School	FOUL		1	
CLIFTON, Nathan HOUSTON, Kalen	Beebe High School	FOUL		1	
HOUSTON, Kalen	J.A. Fair High School	FOUL		2	
LIGHT RESULTS					
PI Name	Team	Mark			
light 1 of 2					
1 HIGHTOWER, Chris	LR Christian Academy	40' 4 <i>3/</i> 4	(NW)		
2 YOUNGBLOOD, Deon	Sylvan Hills High School	39' 2"	(NW)		
3 GUYMON, Austin	LR Christian Academy	38' 2 ¹ / ₂	(NW)		
4 WITHERS, Jadon	Mills University Studies Hi	g 37' 4"	(NW)		
5 COMPTON, Ty	Sylvan Hills High School	36' 81/4	(NW)		
6 GIVENS, Bernard	LR Christian Academy	36' 1 <i>1</i> /2	(NW)		
7 OWENS, Dylan	Beebe High School	34' 11"	(NW)		
8 BROWN, Brennen	McClellan High School	34' 7"	(NW)		
TYSON, Jailon	J.A. Fair High School	FOUL			
CLIFTON, Nathan	Beebe High School	FOUL			
light 2 of 2	-				
1 LAIR, Tyrse	McClellan High School	43' 1 <i>1</i> /2	(NW)		
2 GARLAND, Khalil	Parkview High School	42' 9 <i>1/</i> 2	(NW)		
3 SMITH, Jadis	Parkview High School	41' 0"	(NW)		
4 WADELL, Darius	Sylvan Hills High School	40' 1"	(NW)		
5 MCELWAY, Spencer	Parkview High School	38' 91/4	(NW)		
6 SUEN, Wesley	Parkview High School	38' 2"	(NW)		
7 SIMS, Daylin	McClellan High School	38' 0 ¹ ⁄ ₂	(NW)		
8 STEWART, Mason	LR Christian Academy	37' 6 ¹ ⁄2	(NW)		
9 LAIR, Kyreek	McClellan High School	37' 1 ¹ ⁄2	(NW)		
10 HUNTER, Aaron	Sylvan Hills High School	36' 7"	(NW)		
HOUSTON, Kalen	J.A. Fair High School	FOUL	()		
		1002			
29 Boys Shot Put	Team	Mark	F(PI) Pts	
1 HALL, Marcis	McClellan High School	47' 4"	2(1)	10	
2 KNECHT, Will	LR Christian Academy	43' 5"	2(2)	8	
3 PAYNE, Maverick	Beebe High School	40' 11"	2(3)	6	
4 MOLDEN, Matthew	Sylvan Hills High School	40' 10"	2(4)	5	
5 JOHNSON, Roderick	Parkview High School	40' 8"	2(5)	4	
6 KEMP, Bennie	McClellan High School	38' 11"	2(6)	3	
7 HENRY, Anthony	Parkview High School	38' 8"	2(7)	2	
8 STANLEY, Keelan	Sylvan Hills High School	35' 5"	1(1)	1	
9 JOLLY, Noah	Beebe High School	35' 4"	2(8)		
9 MAYO, William	Sylvan Hills High School	35' 4"	2(8)		
11 GRIER, Garrett	Beebe High School	34' 10 ¹ ⁄2	1(2)		
		5 2	· (2)		
					DirectAthlatics Meat



- 1	HALL, Marcis	McClellan Figh School	119 0	2(1)	10
2	LONG, Tyler	Beebe High School	115' 6"	2(2)	8
3	GRIER, Garrett	Beebe High School	112' 0"	2(3)	6
4	NEWMAN, Hunter	Beebe High School	105' 3"	2(4)	5
5	MAYO, William	Sylvan Hills High School	97' 8"	2(5)	4
6	JOHNSON, Roderick	Parkview High School	93' 4"	2(6)	3
7	PAYNE, Maverick	Beebe High School	93' 3"	1(1)	2
8	HENRY, Anthony	Parkview High School	92' 10"	2(7)	1
9	MARTIN, Damion	McClellan High School	90' 6"	2(8)	
10) ROBINSON, Dajuan	J.A. Fair High School	90' 5"	1(2)	
11	MORGAN, Terrious	McClellan High School	85' 5"	1(3)	
12	2 SMITH, Donovan	LR Christian Academy	84' 4"	2(9)	



3 HARRIS, Ayana

4 NESMITH, Jordan

5 DALEY, Camerra

7 GRIFFO, Sydney

8 BEASELY, Destiny

6 LEE, Alexis

1 HEARD, Mia

Prelims Pl Name



OFFICIAL MEET REPORT printed: 7/10/2017 1:37 PM

#31 Boys Discus (cont'd)	Team	Mark		F(PI) Pts
PI Name 13 MOLDEN, Matthew	Sylvan Hills High School	<u>mark</u> 71' 8"		1(4)
14 STANLEY, Keelan	Sylvan Hills High School	71'5"		2(10)
15 DANIEL, Cade	LR Christian Academy	71'4"		2(10) 2(11)
16 MADISON, Tyree	Parkview High School	71 4 70' 2"		
	0			1(5)
17 WILLIAMS, Salassie	J.A. Fair High School	62' 11"		1(6)
18 FAIRROW, Daelyn	Sylvan Hills High School	61' 6"		1(7)
19 NEELY, Efrem	J.A. Fair High School	51' 0"		1(8)
FLIGHT RESULTS				
PI Name	Team	Mark		
Flight 1 of 2				
1 PAYNE, Maverick	Beebe High School	93' 3"		
2 ROBINSON, Dajuan	J.A. Fair High School	90' 5"		
3 MORGAN, Terrious	McClellan High School	85' 5"		
4 MOLDEN, Matthew	Sylvan Hills High School	71' 8"		
5 MADISON, Tyree	Parkview High School	70' 2"		
6 WILLIAMS, Salassie	J.A. Fair High School	62' 11"		
7 FAIRROW, Daelyn	Sylvan Hills High School	61' 6"		
8 NEELY, Efrem	J.A. Fair High School	51' 0"		
Flight 2 of 2	-			
1 HALL, Marcis	McClellan High School	119' 0"		
2 LONG, Tyler	Beebe High School	115' 6"		
3 GRIER, Garrett	Beebe High School	112' 0"		
4 NEWMAN, Hunter	Beebe High School	105' 3"		
5 MAYO, William	Sylvan Hills High School	97' 8"		
6 JOHNSON, Roderick	Parkview High School	93' 4"		
7 HENRY, Anthony	Parkview High School	92' 10"		
8 MARTIN, Damion	McClellan High School	90' 6"		
9 SMITH, Donovan	LR Christian Academy	84' 4"		
10 STANLEY, Keelan	Sylvan Hills High School	71' 5"		
11 DANIEL, Cade	LR Christian Academy	71' 4"		
· ·				
#2 Girls 100 Meters Finals		Wind: (-3.6)		
Pinais Piname	Team	Wind. (-5.0)	Time	Pts
1 HEARD, Mia	Sylvan Hills High School		13.10	Pis 10
2 HATTON, Aliya	Sylvan Hills High School		13.10	8
			13.11	0

Sylvan Hills High School

Parkview High School

Parkview High School

Parkview High School

Sylvan Hills High School

Mills University Studies Hig

TeamTimeH(Pl)Sylvan Hills High School13.17q (-3.6)1(1)

13.13

13.44

13.51

13.54

13.57

13.79

6

5

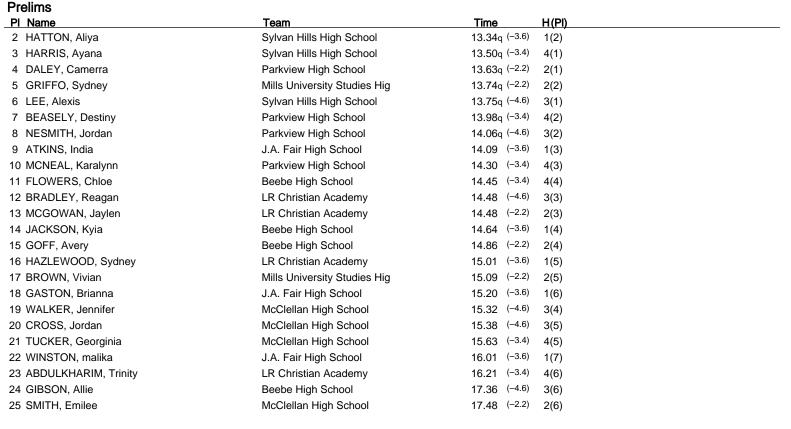
4

3

2

1

#2 Girls 100 Meters (cont'd)



HEAT RESULTS

Prelims

FIEIIIIS			
PI_Name	Team	Time	
Heat 1 of 4	Wind:	(–3.6)	
1 HEARD, Mia	Sylvan Hills High School	13.17q	
2 HATTON, Aliya	Sylvan Hills High School	13.34q	
3 ATKINS, India	J.A. Fair High School	14.09	
4 JACKSON, Kyia	Beebe High School	14.64	
5 HAZLEWOOD, Sydney	LR Christian Academy	15.01	
6 GASTON, Brianna	J.A. Fair High School	15.20	
7 WINSTON, malika	J.A. Fair High School	16.01	
Heat 2 of 4	Wind:	(–2.2)	
1 DALEY, Camerra	Parkview High School	13.63q	
2 GRIFFO, Sydney	Mills University Studies Hig	13.74q	
3 MCGOWAN, Jaylen	LR Christian Academy	14.48	
4 GOFF, Avery	Beebe High School	14.86	
5 BROWN, Vivian	Mills University Studies Hig	15.09	
6 SMITH, Emilee	McClellan High School	17.48	
Heat 3 of 4	Wind:	(4.6)	
1 LEE, Alexis	Sylvan Hills High School	13.75q	





OFFICIAL MEET REPORT printed: 7/10/2017 1:37 PM

RESULTS

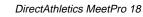
#2 Girls 100 Meters (cont'd)			
Prelims			
PI Name	Team	Time	
2 NESMITH, Jordan	Parkview High School	14.06q	
3 BRADLEY, Reagan	LR Christian Academy	14.48	
4 WALKER, Jennifer	McClellan High School	15.32	
5 CROSS, Jordan	McClellan High School	15.38	
6 GIBSON, Allie	Beebe High School	17.36	
Heat 4 of 4	Wind	d: (–3.4)	
1 HARRIS, Ayana	Sylvan Hills High School	13.50q	
2 BEASELY, Destiny	Parkview High School	13.98q	
3 MCNEAL, Karalynn	Parkview High School	14.30	
4 FLOWERS, Chloe	Beebe High School	14.45	
5 TUCKER, Georginia	McClellan High School	15.63	
6 ABDULKHARIM, Trinity	LR Christian Academy	16.21	
#4 Girls 200 Meters			
Finals	Wine	d: (–2.1)	
_PI_Name	Team	Time	Pts
1 MULDROW, O'Shayla	Sylvan Hills High School	26.52	10
2 HEARD, Mia	Sylvan Hills High School	27.41	8
3 HARRIS, Ayana	Sylvan Hills High School	27.43	6
4 LEE, Alexis	Sylvan Hills High School	27.49	5
5 PHILLIPS, Alexus	Parkview High School	27.80	4
6 GRIFFO, Sydney	Mills University Studies Hig	28.33	3
7 BEASELY, Destiny	Parkview High School	28.71	2
8 DALEY, Camerra	Parkview High School	29.03	1
Prelims			
PI Name	Team		H(PI)
1 HEARD, Mia	Sylvan Hills High School		2(1)
2 HARRIS, Ayana	Sylvan Hills High School		4(1)
3 MULDROW, O'Shayla	Sylvan Hills High School		1(1)
4 LEE, Alexis	Sylvan Hills High School		4(2)
5 DALEY, Camerra	Parkview High School		3(1)
6 BEASELY, Destiny	Parkview High School		2(2)
7 GRIFFO, Sydney	Mills University Studies Hig		3(2)
8 PHILLIPS, Alexus	Parkview High School		1(2)
9 HARRIS, Daijah	Parkview High School		2(3)
10 ATKINS, India	J.A. Fair High School		1(3)
11 MCGOWAN, Jaylen	LR Christian Academy		1(4)
12 BRADLEY, Reagan	LR Christian Academy		2(4)
13 BROWN, Vivian	Mills University Studies Hig		2(5)
14 EVANS, Jada	J.A. Fair High School		2(6)
15 JACKSON, Kyia	Beebe High School		3(3)
16 HAZLEWOOD, Sydney	LR Christian Academy		4(3)
17 WALKER, Jennifer	McClellan High School	31.71 (-2.6)	1(5)
18 GASTON, Brianna	J.A. Fair High School	32.51 (-2.3)	3(4)
19 ABDULKHARIM, Trinity	LR Christian Academy	33.02 (-2.3)	3(5)

#4 Girls 200 Meters (cont'd)

DI Nomo	Teem	Time	
PI Name	Team	Time	H(PI)
20 SMITH, Shelby	Beebe High School	33.09 (-2.9)	2(7)
21 TUCKER, Georginia	McClellan High School	33.18 (-2.6)	1(6)
22 MATHIS, Jaclyn	Beebe High School	34.28 (-3.4)	4(4)
23 WINSTON, malika	J.A. Fair High School	34.45 (-2.6)	1(7)
24 AGUILON, Bianca	Beebe High School	35.10 (-3.4)	4(5)

HEAT RESULTS

Prelims			
PI Name	Team	Time	· · · · ·
Heat 1 of 4	Wind: (-2.6)	
1 MULDROW, O'Shayla	Sylvan Hills High School	27.49q	
2 PHILLIPS, Alexus	Parkview High School	28.50q	
3 ATKINS, India	J.A. Fair High School	29.38	
4 MCGOWAN, Jaylen	LR Christian Academy	29.50	
5 WALKER, Jennifer	McClellan High School	31.71	
6 TUCKER, Georginia	McClellan High School	33.18	
7 WINSTON, malika	J.A. Fair High School	34.45	
Heat 2 of 4	Wind: (-2.9)	
1 HEARD, Mia	Sylvan Hills High School	26.60q	
2 BEASELY, Destiny	Parkview High School	28.05q	
3 HARRIS, Daijah	Parkview High School	28.57	
4 BRADLEY, Reagan	LR Christian Academy	29.73	
5 BROWN, Vivian	Mills University Studies Hig	30.19	
6 EVANS, Jada	J.A. Fair High School	30.54	
7 SMITH, Shelby	Beebe High School	33.09	
Heat 3 of 4	Wind: (-2.3)	
1 DALEY, Camerra	Parkview High School	27.74q	
2 GRIFFO, Sydney	Mills University Studies Hig	28.24q	
3 JACKSON, Kyia	Beebe High School	30.55	
4 GASTON, Brianna	J.A. Fair High School	32.51	
5 ABDULKHARIM, Trinity	LR Christian Academy	33.02	
Heat 4 of 4	Wind: (-3.4)	
1 HARRIS, Ayana	Sylvan Hills High School	27.23q	
2 LEE, Alexis	Sylvan Hills High School	27.53q	
3 HAZLEWOOD, Sydney	LR Christian Academy	31.19	
4 MATHIS, Jaclyn	Beebe High School	34.28	
5 AGUILON, Bianca	Beebe High School	35.10	
#6 Girls 400 Meters			
PI Name	Team	Time H	(PI) Pts
1 MULDROW, O'Shayla	Sylvan Hills High School	1:01.78 3	(1) 10
2 JONES, Daviunia	Sylvan Hills High School	1:02.09 3	(2) 8
3 SANDERS, Jordan	Sylvan Hills High School	1:02.33 3	(3) 6
4 GRIFFO, Sydney	Mills University Studies Hig	1:05.22 3	(4) 5
5 JONES, Jekalen	Parkview High School	1:05.73 2	(1) 4
6 TOWLES, Sierra	Sylvan Hills High School	1:06.77 3	(5) 3







6 Girls 400 Meters (cont'd)			
PIName	Team	Time	H(PI) Pts
7 BIDDLE, Marla	Parkview High School	1:08.47	3(6) 2
8 COVINGTON, Annmarie	Beebe High School	1:08.80	3(7) 1
9 GULLEY, Jameecha	Mills University Studies Hig	1:08.80	2(2)
10 PHILLIPS, Alexus	Parkview High School	1:10.03	3(8)
11 HAZLEWOOD, Sydney	LR Christian Academy	1:10.33	2(3)
12 HARRIS, Daijah	Parkview High School	1:11.49	2(4)
13 MCCOY, Lily	Beebe High School	1:15.56	1(1)
14 SWAFFORD, Riley	Beebe High School	1:15.70	2(5)
15 WALKER, Jacquetta	McClellan High School	1:18.56	1(2)
SECTION RESULTS			
PI Name	Team	Time	
Section 1 of 3			
1 MCCOY, Lily	Beebe High School	1:15.56	
2 WALKER, Jacquetta	McClellan High School	1:18.56	
Section 2 of 3			
1 JONES, Jekalen	Parkview High School	1:05.73	
2 GULLEY, Jameecha	Mills University Studies Hig	1:08.80	
3 HAZLEWOOD, Sydney	LR Christian Academy	1:10.33	
4 HARRIS, Daijah	Parkview High School	1:11.49	
5 SWAFFORD, Riley	Beebe High School	1:15.70	
Section 3 of 3			
1 MULDROW, O'Shayla	Sylvan Hills High School	1:01.78	
2 JONES, Daviunia	Sylvan Hills High School	1:02.09	
3 SANDERS, Jordan	Sylvan Hills High School	1:02.33	
4 GRIFFO, Sydney	Mills University Studies Hig	1:05.22	
5 TOWLES, Sierra	Sylvan Hills High School	1:06.77	
6 BIDDLE, Marla	Parkview High School	1:08.47	
7 COVINGTON, Annmarie	Beebe High School	1:08.80	
8 PHILLIPS, Alexus	Parkview High School	1:10.03	
8 Girls 800 Meters	Team	Time	Pts
1 STUBBS, Dallyn	Sylvan Hills High School	2:32.46	10
2 LANE, Allie	Beebe High School	2:39.25	8
3 MARBLEY, Allysia	Sylvan Hills High School	2:44.40	6
4 FUNK, Audrey	LR Christian Academy	2:46.10	5
5 DICKEY, Grace Ann	LR Christian Academy	2:48.65	4
6 DEBRUYN, Shea	LR Christian Academy	2:52.58	3
7 YOUNG, Mickayla	Beebe High School	2:55.93	2
8 HOLLIS, Dajua	Parkview High School	2:56.06	1
9 DAVIS, Raven	Parkview High School	2:57.58	
10 WHITEHEAD, Arkysia	J.A. Fair High School	3:00.80	
11 WATSON, Adaja	Parkview High School	3:04.40	
12 HILL, Ailidya	J.A. Fair High School	3:05.98	
13 CHILDRESS, Natalie	Beebe High School	3:09.89	
14 JUAREZ, Maria	Parkview High School	3:19.42	
		5.13.42	



OFFICIAL MEET REPORT printed: 7/10/2017 1:37 PM

#10 Girls 1600 Meters				
PI Name	Team	Time	Pts	
1 RISIUS, Allison	LR Christian Academy	5:50.23	10	
2 MARBLEY, Allysia	Sylvan Hills High School	6:01.22	8	
3 STUBBS, Dallyn	Sylvan Hills High School	6:15.04	6	
4 DICKEY, Grace Ann	LR Christian Academy	6:21.88	5	
5 BARNES, Kate	LR Christian Academy	6:28.57	4	
6 CHILDRESS, Natalie	Beebe High School	6:29.13	3	
7 DEBRUYN, Shea	LR Christian Academy	6:33.85	2	
8 HOLLIS, Dajua	Parkview High School	7:14.74	1	
9 JUAREZ, Maria	Parkview High School	7:21.64		
10 STUCKEY, Rachel	Parkview High School	7:21.72		
11 POWER, Lydia	Sylvan Hills High School	7:24.83		
12 RODRIGUEZ, Jacqueline	Parkview High School	7:39.32		
13 HALL, Catherine	Beebe High School	7:47.00		
14 BOYD, Princetta	Sylvan Hills High School	7:48.98		

#34 women's 3200 Meters				
PI Name	Team	Time	Pts	
1 RISIUS, Allison	LR Christian Academy	13:28.39	10	
2 BARNES, Kate	LR Christian Academy	14:41.21	8	
3 SMITH, Courtney	Beebe High School	14:52.91	6	
4 DEBRUYN, Shea	LR Christian Academy	15:13.15	5	
5 DICKEY, Grace Ann	LR Christian Academy	15:32.38	4	
6 STUCKEY, Rachel	Parkview High School	16:33.37	3	
7 RODRIGUEZ, Jacqueline	Parkview High School	17:53.35	2	
8 HALL, Catherine	Beebe High School	18:06.75	1	

Finals	Wind	(–3.2)		
PIName	Team	Time	Pts	
1 GIVENS, Johnaya	Parkview High School	17.10	10	
2 SANDERS, Erykah	Sylvan Hills High School	17.83	8	
3 PORCHAY, Jasia	Parkview High School	18.48	6	
4 RICHEY, Marianna	Beebe High School	18.66	5	
5 EVANS, Jada	J.A. Fair High School	19.28	4	
6 SMITH, Makayla	Sylvan Hills High School	19.30	3	
7 MILLER, Chanel	Sylvan Hills High School	19.31	2	
8 PARKINSON, Abigail	LR Christian Academy	19.62	1	

Prelims

PI Name	Team	Time	H(PI)
1 SMITH, Makayla	Sylvan Hills High School	16.81q (-2.9)	2(1)
2 SANDERS, Erykah	Sylvan Hills High School	17.55q (-2.9)	2(2)
3 GIVENS, Johnaya	Parkview High School	17.90q (-3.4)	1(1)
4 EVANS, Jada	J.A. Fair High School	18.49q (-3.4)	1(2)
5 PORCHAY, Jasia	Parkview High School	18.61q (-3.4)	1(3)
6 MILLER, Chanel	Sylvan Hills High School	18.79q (-2.9)	2(3)



OFFICIAL MEET REPORT printed: 7/10/2017 1:37 PM

RESULTS

Drolimo

#11 Girls 100m Hurdles (cont'd)

PI Name	Team	Time	H(PI)
7 RICHEY, Marianna	Beebe High School	19.17q (-3.4)	1(4)
8 PARKINSON, Abigail	LR Christian Academy	19.34q (-2.9)	2(4)
9 MARTINDILL, Bri	Beebe High School	20.78 (-2.9)	2(5)
10 PITTMAN, Alex	LR Christian Academy	20.87 (-2.9)	2(6)
11 EGBOSIMBA, Chinaenynwa	Parkview High School	21.17 (-3.4)	1(5)
12 DAVIS, Raven	Parkview High School	23.73 (-3.4)	1(6)
GRIFFO, Sydney	Mills University Studies Hig	DQ	2

HEAT RESULTS

Prelims			
PI Name	Team	Time	
Heat 1 of 2	Wind: (-	-3.4)	
1 GIVENS, Johnaya	Parkview High School	17.90q	
2 EVANS, Jada	J.A. Fair High School	18.49q	
3 PORCHAY, Jasia	Parkview High School	18.61q	
4 RICHEY, Marianna	Beebe High School	19.17q	
5 EGBOSIMBA, Chinaenynwa	Parkview High School	21.17	
6 DAVIS, Raven	Parkview High School	23.73	
Heat 2 of 2	Wind: (-	-2.9)	
1 SMITH, Makayla	Sylvan Hills High School	16.81q	
2 SANDERS, Erykah	Sylvan Hills High School	17.55q	
3 MILLER, Chanel	Sylvan Hills High School	18.79q	
4 PARKINSON, Abigail	LR Christian Academy	19.34q	
5 MARTINDILL, Bri	Beebe High School	20.78	
6 PITTMAN, Alex	LR Christian Academy	20.87	
GRIFFO, Sydney	Mills University Studies Hig	DQ	
14 Girls 300m Hurdles			
PI Name	Team	Time H(PI) Pts	
1 GIVENS, Johnaya	Parkview High School	48.84 2(1) 10	
2 SMITH, Makayla	Sylvan Hills High School	49.61 2(2) 8	
3 SANDERS, Erykah	Sylvan Hills High School	50.26 2(3) 6	
4 MILLER, Chanel	Sylvan Hills High School	50.34 2(4) 5	
5 RICHEY, Marianna	Beebe High School	54.20 2(5) 4	
6 PITTMAN, Alex	LR Christian Academy	55.21 2(6) 3	

56.25

56.93

57.24

57.56

58.15

58.77

Time

1:05.96

1(1) 2

2(7)

1(2)

1(3)

1(4)

2(8)

1(5)

1

Beebe High School

Parkview High School

Parkview High School

LR Christian Academy

Parkview High School

J.A. Fair High School

Beebe High School

Team

12 EVANS, Jada

13 MCCOY, Evie

7 MARTINDILL, Bri

8 PORCHAY, Jasia

9 BRAGGS, Jasmine

10 PARKINSON, Abigail

SECTION RESULTS

11 EGBOSIMBA, Chinaenynwa

#14 Girls 300m Hurdles (cont'd)



OFFICIAL MEET REPORT printed: 7/10/2017 1:37 PM

Time	
56.25	
57.24	
57.56	
58.15	
1:05.96	

PI_Name	Team	Time	
1 MARTINDILL, Bri	Beebe High School	56.25	
2 BRAGGS, Jasmine	Parkview High School	57.24	
3 PARKINSON, Abigail	LR Christian Academy	57.56	
4 EGBOSIMBA, Chinaenynwa	Parkview High School	58.15	
5 MCCOY, Evie	Beebe High School	1:05.96	
Section 2 of 2			
1 GIVENS, Johnaya	Parkview High School	48.84	
2 SMITH, Makayla	Sylvan Hills High School	49.61	
3 SANDERS, Erykah	Sylvan Hills High School	50.26	
4 MILLER, Chanel	Sylvan Hills High School	50.34	
5 RICHEY, Marianna	Beebe High School	54.20	
6 PITTMAN, Alex	LR Christian Academy	55.21	
7 PORCHAY, Jasia	Parkview High School	56.93	
8 EVANS, Jada	J.A. Fair High School	58.77	

#16 Girls 4 x 100m Relay

PI_Team		Time	Pts	
1 Sylvan Hills High School (A)		49.75	10	
1) HARRIS, Ayana	2) HEARD, Mia			
3) LEE, Alexis	4) HATTON, Aliya			
2 Parkview High School (A)		50.15	8	
1) BEASELY, Destiny	2) NESMITH, Jordan			
3) GIVENS, Johnaya	4) DALEY, Camerra			
3 Beebe High School (A)		54.66	6	
1) MARTINDILL, Bri	2) COVINGTON, Annmarie			
3) RICHEY, Marianna	4) FLOWERS, Chloe			
4 LR Christian Academy (A)		54.99	5	
1) PARKINSON, Abigail	2) HAZLEWOOD, Sydney			
3) MCGOWAN, Jaylen	4) BRADLEY, Reagan			
McClellan High School (A)		DNF		
1) PUGH, L'Bryionna	2) MALONE, Darquillia			
3) CROSS, Jordan	4)			
J.A. Fair High School (A)		DQ		
1) WINSTON, malika	2) ATKINS, India			
3) EVANS, Jada	4) GASTON, Brianna			

#18 Girls 4 x 400m Relay PI Team Time Pts 1 Sylvan Hills High School (A) 4:11.40 10 1) MILLER, Chanel 2) MULDROW, O'Shayla 3) JONES, Daviunia 4) HATTON, Aliya 2 Parkview High School (A) 4:27.10 8 1) GIVENS, Johnaya 2) JONES, Jekalen 3) BIDDLE, Marla 4) PHILLIPS, Alexus



OFFICIAL MEET REPORT

printed: 7/10/2017 1:37 PM

RESULTS

#18 Girls 4 x 400m Relay (cont	d)			
<u>PI_Team</u>		Time	Pts	
3 Beebe High School (A)		4:49.77	6	
1) SWAFFORD, Riley	2) STRAYHORN, Allison			
3) RICHEY, Marianna	4) COVINGTON, Annmarie			

#20 Girls 4 x 800m Relay

	Time	Pts
	10:51.08	10
2) DEBRUYN, Shea		
4) DICKEY, Grace Ann		
	11:23.90	8
2) STRAYHORN, Allison		
4) COVINGTON, Annmarie		
	11:40.76	6
2) BIDDLE, Marla		
4) WATSON, Adaja		
	DNF	
2) BOYD, Precious		
4) NELSON, Jolissa		
	 4) DICKEY, Grace Ann 2) STRAYHORN, Allison 4) COVINGTON, Annmarie 2) BIDDLE, Marla 4) WATSON, Adaja 2) BOYD, Precious 	10:51.08 2) DEBRUYN, Shea 4) DICKEY, Grace Ann 11:23.90 2) STRAYHORN, Allison 4) COVINGTON, Annmarie 11:40.76 2) BIDDLE, Marla 4) WATSON, Adaja DNF 2) BOYD, Precious

#22 Girls High Jump

111				
	PL_Name	Team	Mark	Pts
	1 MURPHY, Makaila	Sylvan Hills High School	4' 10"	10
	2 JONES, Daviunia	Sylvan Hills High School	4' 10"	8
	3 HARRIS, Dasia	Sylvan Hills High School	4' 8"	6
	4 GOFF, Avery	Beebe High School	4' 6"	5
	5 ATKINS, India	J.A. Fair High School	4' 6"	3.5
	5 LAWRENCE, Mikayla	Beebe High School	4' 6"	3.5
	7 GULLEY, Jameecha	Mills University Studies Hig	4' 4"	2
	8 HARRIS, Ayana	Sylvan Hills High School	4' 4"	1
	9 WHITEHEAD, Arkysia	J.A. Fair High School	4' 0"	
	HILL, Ailidya	J.A. Fair High School	NH	

#24 Girls Pole Vault

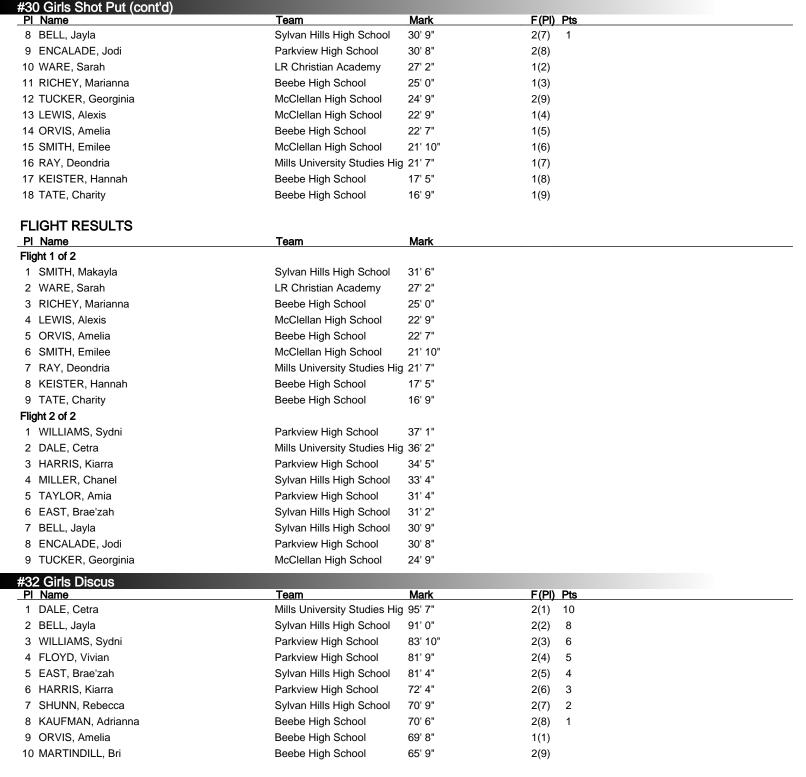
PI Name	Team	Mark	Pts
1 HARRIS, Dasia	Sylvan Hills High School	8' 0"	10
2 CLINGMON, Dadreuna	Sylvan Hills High School	7' 0"	8
3 SONGER, Haley	Beebe High School	6' 6"	5.5
3 PINKERTON, Celeste	Beebe High School	6' 6"	5.5
5 BROWN, Laken	Sylvan Hills High School	6' 0"	4
6 LEBBY, Alexiana	Sylvan Hills High School	6' 0"	3
7 BOYCE, Lily	Beebe High School	5' 6"	2



#26 Girls Long							
PI Name	Jump	Team	Mark		F(PI)	Pts	
1 HEARD, Mia		Sylvan Hills High School	17' 11 <i>3/</i> 4	(NW)	2(1)	10	
2 GIVENS, Joh	naya	Parkview High School	17' 7 <i>1</i> ⁄2	(NW)	2(2)	8	
3 DALE, Cetra		Mills University Studies Hig	16' 3 <i>1</i> ⁄4	(NW)	2(3)	6	
4 ATKINS, Indi	a	J.A. Fair High School	16' 1 <i>³⁄</i> 4	(NW)	2(4)	5	
5 RICHEY, Ma	rianna	Beebe High School	15' 6 <i>1</i> ⁄2	(NW)	2(5)	4	
6 GRIFFO, Syd	dney	Mills University Studies Hig	15' 5"	(NW)	2(6)	3	
7 LEE, Alexis		Sylvan Hills High School	15' 3"	(NW)	2(7)	2	
8 SANDERS, J	lordan	Sylvan Hills High School	14' 9 <i>1⁄4</i>	(NW)	2(8)	1	
9 MCGOWAN,	Jaylen	LR Christian Academy	13' 11"	(NW)	1(1)		
10 HARRIS, Dai	ijah	Parkview High School	13' 5 <i>1</i> ⁄4	(NW)	2(9)		
11 BRADLEY, R	Reagan	LR Christian Academy	13' 3"	(NW)	1(2)		
12 WALKER, Je	ennifer	McClellan High School	13' 2 <i>1</i> /4	(NW)	1(3)		
13 EVANS, Jada	а	J.A. Fair High School	12' 11 <i>1</i> ⁄4	(NW)	1(4)		
13 JACKSON, K		Beebe High School	12' 11 <i>1</i> ⁄4	(NW)	1(4)		
15 EGBOSIMBA	•	Parkview High School	12' 6 <i>1⁄2</i>	(NW)	2(10)		
16 MCNEAL, Ka	•	Parkview High School	12' 4 ³ ⁄4	(NW)	2(11)		
17 WINSTON, n	nalika	J.A. Fair High School	11' 4 <i>³⁄₄</i>	(NW)	1(6)		
18 HAZLEWOO	D, Sydney	LR Christian Academy	10' 9 <i>1⁄2</i>	(NW)	1(7)		
19 CROSS, Jord	dan	McClellan High School	10' 0"	(NW)	1(8)		
WHITEHEAD), Arkysia	J.A. Fair High School	FOUL		1		
PI_Name Flight 1 of 2		Team	Mark		<u> </u>		
1 MCGOWAN,	Jaylen	LR Christian Academy	13' 11"	(NW)			
2 BRADLEY, R		I.D. Ohvistism, Association					
Z DRADLET, F	Reagan	LR Christian Academy	13' 3"	(NW)			
	•	McClellan High School	13' 3" 13' 2 <i>1</i> 4	(NW) (NW)			
3 WALKER, Je	nnifer	•					
3 WALKER, Je 4 EVANS, Jada	ennifer a	McClellan High School	13' 21⁄4	(NW)			
3 WALKER, Je4 EVANS, Jada4 JACKSON, K	ennifer a Kyia	McClellan High School J.A. Fair High School	13' 2 <i>1⁄4</i> 12' 11 <i>1⁄4</i>	(NW) (NW)			
 WALKER, Je EVANS, Jada JACKSON, K WINSTON, n 	nnifer a Kyia nalika	McClellan High School J.A. Fair High School Beebe High School	13' 2 <i>1⁄4</i> 12' 11 <i>1⁄4</i> 12' 11 <i>1⁄4</i>	(NW) (NW) (NW)			
 WALKER, Je EVANS, Jada JACKSON, K WINSTON, n HAZLEWOO 	nnifer a (yia nalika D, Sydney	McClellan High School J.A. Fair High School Beebe High School J.A. Fair High School	13' 21⁄4 12' 111⁄4 12' 111⁄4 11' 43⁄4	(NW) (NW) (NW) (NW)			
 WALKER, Je EVANS, Jada JACKSON, K WINSTON, n HAZLEWOO 	nnifer a (yia nalika D, Sydney dan	McClellan High School J.A. Fair High School Beebe High School J.A. Fair High School LR Christian Academy	13' 2 ¹ ⁄4 12' 11 ¹ ⁄4 12' 11 ¹ ⁄4 11' 4 ³ ⁄4 10' 9 ¹ ⁄2	(NW) (NW) (NW) (NW)			
 WALKER, Je EVANS, Jada JACKSON, K WINSTON, n HAZLEWOO CROSS, Jord WHITEHEAD 	nnifer a (yia nalika D, Sydney dan	McClellan High School J.A. Fair High School Beebe High School J.A. Fair High School LR Christian Academy McClellan High School	13' 2 ¹ ⁄4 12' 11 ¹ ⁄4 12' 11 ¹ ⁄4 11' 4 ³ ⁄4 10' 9 ¹ ⁄2 10' 0"	(NW) (NW) (NW) (NW)			
 WALKER, Je EVANS, Jada JACKSON, K WINSTON, n HAZLEWOO CROSS, Jord WHITEHEAE Flight 2 of 2 	nnifer a (yia nalika D, Sydney dan	McClellan High School J.A. Fair High School Beebe High School J.A. Fair High School LR Christian Academy McClellan High School	13' 2 ¹ ⁄4 12' 11 ¹ ⁄4 12' 11 ¹ ⁄4 11' 4 ³ ⁄4 10' 9 ¹ ⁄2 10' 0"	(NW) (NW) (NW) (NW)			
 WALKER, Je EVANS, Jada JACKSON, K WINSTON, n HAZLEWOO CROSS, Jord WHITEHEAE Flight 2 of 2 	ennifer a Myia nalika D, Sydney dan D, Arkysia	McClellan High School J.A. Fair High School Beebe High School J.A. Fair High School LR Christian Academy McClellan High School J.A. Fair High School	13' 2 ¹ ⁄ ₄ 12' 11 ¹ ⁄ ₄ 12' 11 ¹ ⁄ ₄ 11' 4 ³ ⁄ ₄ 10' 9 ¹ ⁄ ₂ 10' 0" FOUL	(NW) (NW) (NW) (NW) (NW)			
 WALKER, Jet EVANS, Jada JACKSON, K WINSTON, n HAZLEWOO CROSS, Jord WHITEHEAD Flight 2 of 2 HEARD, Mia GIVENS, John 	ennifer a Myia nalika D, Sydney dan D, Arkysia	McClellan High School J.A. Fair High School Beebe High School J.A. Fair High School LR Christian Academy McClellan High School J.A. Fair High School Sylvan Hills High School	13' 214 12' 1114 12' 1114 11' 434 10' 912 10' 0" FOUL 17' 1134 17' 712	(NW) (NW) (NW) (NW) (NW) (NW)			
 WALKER, Jel EVANS, Jada JACKSON, K WINSTON, n HAZLEWOO CROSS, Jord WHITEHEAD Tight 2 of 2 HEARD, Mia GIVENS, Joh DALE, Cetra 	ennifer a Kyia nalika D, Sydney dan D, Arkysia	McClellan High School J.A. Fair High School Beebe High School J.A. Fair High School LR Christian Academy McClellan High School J.A. Fair High School Sylvan Hills High School Parkview High School	13' 214 12' 1114 12' 1114 11' 434 10' 912 10' 0" FOUL 17' 1134 17' 712	(NW) (NW) (NW) (NW) (NW) (NW) (NW)			
 WALKER, Jee EVANS, Jada JACKSON, K WINSTON, n HAZLEWOO CROSS, Jord WHITEHEAD CROSS, Jord WHITEHEAD HEARD, Mia GIVENS, Joh DALE, Cetra 	nnifer a Kyia nalika D, Sydney dan D, Arkysia nnaya	McClellan High School J.A. Fair High School Beebe High School J.A. Fair High School LR Christian Academy McClellan High School J.A. Fair High School Sylvan Hills High School Parkview High School Mills University Studies Hig	13' 2 ¹ / ₄ 12' 11 ¹ / ₄ 12' 11 ¹ / ₄ 11' 4 ³ / ₄ 10' 9 ¹ / ₂ 10' 0" FOUL 17' 11 ³ / ₄ 17' 7 ¹ / ₂ 16' 3 ¹ / ₄	(NW) (NW) (NW) (NW) (NW) (NW) (NW) (NW)			
 WALKER, Jei EVANS, Jada JACKSON, K WINSTON, n HAZLEWOO CROSS, Jord WHITEHEAD Flight 2 of 2 HEARD, Mia GIVENS, Joh DALE, Cetra ATKINS, Indi 	nnifer a Kyia nalika D, Sydney dan D, Arkysia naya a naya	McClellan High School J.A. Fair High School Beebe High School J.A. Fair High School LR Christian Academy McClellan High School J.A. Fair High School Sylvan Hills High School Parkview High School Mills University Studies Hig J.A. Fair High School	13' 214 12' 1114 12' 1114 11' 434 10' 912 10' 0" FOUL 17' 1134 17' 712 16' 314 16' 134 15' 612	(NW) (NW) (NW) (NW) (NW) (NW) (NW) (NW)			
 WALKER, Jei EVANS, Jada JACKSON, K WINSTON, n HAZLEWOO CROSS, Jord WHITEHEAD CROSS, Jord TIght 2 of 2 HEARD, Mia GIVENS, Joh DALE, Cetra ATKINS, Indi RICHEY, Ma 	nnifer a Kyia nalika D, Sydney dan D, Arkysia naya a naya	McClellan High School J.A. Fair High School Beebe High School J.A. Fair High School LR Christian Academy McClellan High School J.A. Fair High School Sylvan Hills High School Parkview High School Mills University Studies Hig J.A. Fair High School Beebe High School	13' 214 12' 1114 12' 1114 11' 434 10' 912 10' 0" FOUL 17' 1134 17' 712 16' 314 16' 134 15' 612	(NW) (NW) (NW) (NW) (NW) (NW) (NW) (NW)			
 WALKER, Jel EVANS, Jada JACKSON, K WINSTON, n HAZLEWOO CROSS, Jord WHITEHEAD CROSS, Jord HEARD, Mia GIVENS, Joh DALE, Cetra ATKINS, Indi RICHEY, Ma GRIFFO, Syde 	nnifer a Kyia nalika D, Sydney dan D, Arkysia nnaya a rianna dney	McClellan High School J.A. Fair High School Beebe High School J.A. Fair High School LR Christian Academy McClellan High School J.A. Fair High School Sylvan Hills High School Parkview High School Mills University Studies Hig J.A. Fair High School Beebe High School Mills University Studies Hig	13' 214 12' 1114 12' 1114 11' 434 10' 912 10' 0" FOUL 17' 1134 17' 712 16' 314 16' 134 15' 612 15' 5"	(NW) (NW) (NW) (NW) (NW) (NW) (NW) (NW)			
 WALKER, Jel EVANS, Jada JACKSON, K WINSTON, n HAZLEWOO CROSS, Jord WHITEHEAD CROSS, Jord HEARD, Mia GIVENS, Joh DALE, Cetra ATKINS, Indi RICHEY, Ma GRIFFO, Syd LEE, Alexis SANDERS, Ja HARRIS, Dai 	nnifer a (yia nalika D, Sydney dan D, Arkysia naya a rianna dney Jordan ijah	McClellan High School J.A. Fair High School Beebe High School J.A. Fair High School LR Christian Academy McClellan High School J.A. Fair High School Sylvan Hills High School Parkview High School Mills University Studies Hig J.A. Fair High School Beebe High School Mills University Studies Hig Sylvan Hills High School	13' 2^{14} 12' 11 14 12' 11 14 11' 4^{34} 10' 9 12 10' 0" FOUL 17' 11 34 17' 7 12 16' 3 14 15' 6 12 15' 5" 15' 3"	(NW) (NW) (NW) (NW) (NW) (NW) (NW) (NW)			
 WALKER, Jet EVANS, Jada JACKSON, K WINSTON, n HAZLEWOO CROSS, Jord WHITEHEAD CROSS, Jord HEARD, Mia GIVENS, Joh DALE, Cetra ATKINS, Indi RICHEY, Ma GRIFFO, Syd LEE, Alexis 	nnifer a (yia nalika D, Sydney dan D, Arkysia naya a rianna dney Jordan ijah	McClellan High School J.A. Fair High School Beebe High School J.A. Fair High School LR Christian Academy McClellan High School J.A. Fair High School Sylvan Hills High School Mills University Studies Hig J.A. Fair High School Beebe High School Mills University Studies Hig Sylvan Hills High School Sylvan Hills High School	13' $2^{1/4}$ 12' 11' $^{1/4}$ 12' 11' $^{1/4}$ 10' 9' $^{1/2}$ 10' 0" FOUL 17' 11' $^{3/4}$ 17' 7' $^{1/2}$ 16' 3' $^{1/4}$ 15' 6' $^{1/2}$ 15' 5" 15' 3" 14' 9' $^{1/4}$	(NW) (NW) (NW) (NW) (NW) (NW) (NW) (NW)			



#28 Girls Triple Jump					
PI Name	Team	Mark		F(PI)	Pts
GIVENS, Johnaya	Parkview High School	34' 8"	(NW)	2(1)	10
HEARD, Mia	Sylvan Hills High School	34' 7 <i>1</i> ⁄2	(NW)	2(2)	8
SMITH, Makayla	Sylvan Hills High School	34' 4 <i>1</i> /2	(NW)	2(3)	6
HARRIS, Daijah	Parkview High School	34' 0"	(NW)	2(4)	5
SANDERS, Erykah	Sylvan Hills High School	33' 7"	(NW)	2(5)	4
DALE, Cetra	Mills University Studies Hig	33' 0 <i>1</i> /4	(NW)	2(6)	3
BIDDLE, Marla	Parkview High School	32' 4"	(NW)	2(7)	2
MCNEAL, Karalynn	Parkview High School	31' 7"	(NW)	2(8)	1
GULLEY, Jameecha	Mills University Studies Hig	29' 2"	(NW)	1(1)	
WALKER, Jennifer	McClellan High School	26' 11 <i>1</i> /2	(NW)	1(2)	
TUCKER, Georginia	McClellan High School	FOUL		1	
WINSTON, malika	J.A. Fair High School	FOUL		1	
GASTON, Brianna	J.A. Fair High School	FOUL		1	
ATKINS, India	J.A. Fair High School	FOUL		1	
PUGH, L'Bryionna	McClellan High School	FOUL		1	
MILLER, Chanel	Sylvan Hills High School	FOUL		2	
FLIGHT RESULTS					
PI Name	Team	Mark			
Flight 1 of 2					
1 GULLEY, Jameecha	Mills University Studies Hig	29' 2"	(NW)		
2 WALKER, Jennifer	McClellan High School	26' 11 <i>1</i> /2	(NW)		
TUCKER, Georginia	McClellan High School	FOUL			
WINSTON, malika	J.A. Fair High School	FOUL			
GASTON, Brianna	J.A. Fair High School	FOUL			
ATKINS, India	J.A. Fair High School	FOUL			
PUGH, L'Bryionna	McClellan High School	FOUL			
Flight 2 of 2					
1 GIVENS, Johnaya	Parkview High School	34' 8"	(NW)		
2 HEARD, Mia	Sylvan Hills High School	34' 7 <i>1</i> /2	(NW)		
3 SMITH, Makayla	Sylvan Hills High School	34' 4 <i>1</i> / ₂	(NW)		
4 HARRIS, Daijah	Parkview High School	34' 0"	(NW)		
5 SANDERS, Erykah	Sylvan Hills High School	33' 7"	(NW)		
6 DALE, Cetra	Mills University Studies Hig	33' 01⁄4	(NW)		
7 BIDDLE, Marla	Parkview High School	32' 4"	(NW)		
8 MCNEAL, Karalynn	Parkview High School	31' 7"	(NW)		
MILLER, Chanel	Sylvan Hills High School	FOUL			
#30 Girls Shot Put		14.1		D.	
	Team	Mark	• •	<u>Pts</u>	
1 WILLIAMS, Sydni	Parkview High School	37' 1"	2(1)	10	
2 DALE, Cetra	Mills University Studies Hig		2(2)	8	
3 HARRIS, Kiarra	Parkview High School	34' 5"	2(3)	6	
	Sylvan Hills High School	33' 4"	2(4)	5	
4 MILLER, Chanel					
5 SMITH, Makayla	Sylvan Hills High School	31' 6"	1(1)	4	
	Sylvan Hills High School Parkview High School Sylvan Hills High School	31' 6" 31' 4" 31' 2"	1(1) 2(5) 2(6)	4 3 2	







#32 Girls Discus (cont'd)			
PI Name	Team	Mark	F(PI) Pts
11 TAYLOR, Amia	Parkview High School	64' 3"	1(2)
12 GINDER, Emme	Beebe High School	54' 4"	1(3)
13 LEWIS, Alexis	McClellan High School	52' 2"	1(4)
14 WARE, Sarah	LR Christian Academy	47' 0"	1(5)
15 TUCKER, Georginia	McClellan High School	41' 3"	1(6)
16 SMITH, Emilee	McClellan High School	37' 6"	1(7)
WALKER, Jennifer	McClellan High School	FOUL	1
TOWLES, Sierra	Sylvan Hills High School	FOUL	2
FLIGHT RESULTS			
PI Name	Team	Mark	
Flight 1 of 2			
1 ORVIS, Amelia	Beebe High School	69' 8"	
2 TAYLOR, Amia	Parkview High School	64' 3"	
3 GINDER, Emme	Beebe High School	54' 4"	
4 LEWIS, Alexis	McClellan High School	52' 2"	
5 WARE, Sarah	LR Christian Academy	47' 0"	
6 TUCKER, Georginia	McClellan High School	41' 3"	
7 SMITH, Emilee	McClellan High School	37' 6"	
WALKER, Jennifer	McClellan High School	FOUL	
Flight 2 of 2	-		
1 DALE, Cetra	Mills University Studies Hig	g 95' 7"	
2 BELL, Jayla	Sylvan Hills High School	91' 0"	
3 WILLIAMS, Sydni	Parkview High School	83' 10"	
4 FLOYD, Vivian	Parkview High School	81' 9"	
5 EAST, Brae'zah	Sylvan Hills High School	81' 4"	
6 HARRIS, Kiarra	Parkview High School	72' 4"	
7 SHUNN, Rebecca	Sylvan Hills High School	70' 9"	
8 KAUFMAN, Adrianna	Beebe High School	70' 6"	
9 MARTINDILL, Bri	Beebe High School	65' 9"	
TOWLES, Sierra	Sylvan Hills High School	FOUL	
Men's Scores	Code Seere		
Pl Team	Code Score		
1 Beebe High School	BEEB 149		
2 Parkview High School	PKVW 133		

3	Sylvan Hills High School	SYLV	125
4	McClellan High School	MCCL	119.5
5	LR Christian Academy	LRCA	91
6	J.A. Fair High School	FAIR	21.5
7	Mills University Studies High Sc	MILL	10
Wq	men's Scores		
			-
PI	Team	Code	Score
<u>PI</u> 1	Team Sylvan Hills High School	Code SYLV	272
<u>РІ</u> 1 2			
1	Sylvan Hills High School	SYLV	272
1 2	Sylvan Hills High School Parkview High School	SYLV PKVW	272 138



OFFICIAL MEET REPORT printed: 7/10/2017 1:37 PM

RESULTS

Wo	men's Scores (cont'd)		
PI	Team	Code	Score
5	Mills University Studies High Sc	MILL	42
6	J.A. Fair High School	FAIR	12.5